2023-2027 Strategic Plan Kenora Police Services Board

Lake of the Woods



Land Acknowledgement

• In the spirit of reconciliation, the Kenora Services Police Board acknowledges that we are on the traditional territory of the Anishinaabe and Metis of Treaty #3.

• Kenora was originally the land base of one collective First Nation community, which was separated into three communities now known as Wauzhushk Onigum, Niisaachewan, and Washagamis Bay First Nations. Kenora now sustains many others, all of whom have been welcomed to peacefully share and care for these ancestral Lands and Waters. To support stewardship of the land, the Kenora Services Police Board recognizes the importance of a strong relationship with our Treaty #3 partners.

• The Kenora Services Police Board acknowledges that our economy greatly benefits from the Anishinaabe and Metis that live in and around the City.



Who We Are

The KPSB consists of five members that include municipal officials, provincial appointees and one member of the public appointed by City Council. The main responsibilities of the KPSB include:

Establishing, in consultation with the Detachment Commander, overall objectives, and priorities for the provision of police services within the City of Kenora; and

Making recommendations to the Detachment Commander on police services and priorities.



Introduction of Board

Sara Dias, Board
Chair (Provincial
Appointee)Mayor Andrew
Poirier, Vice ChairKelsie Van
Belleghem,
CouncillorDavid Canfield,
Member (Provincial
Appointee)Jennifer Kitowski,
Member (Council
Appointee)Second



Link to Police Services Act

The Ontario **Police Services Act** requires police services boards to complete a Strategic Plan every four years.

While the OPP have their own overall Strategic Plan, the KPSB Plan is focused on community specific priorities in Kenora over the next 4 years.

This Strategic Plan was finalized in early 2023 and will be in effect until 2027.



Executive Summary

• The Kenora Police Services Board (KPSB) developed a Strategic Plan to establish priorities and objectives for police services and community safety in Kenora

Process to Strategic Plan

Engagement in the community and throughout the project was key!

Strategic Plan Survey Questions Included:

- perceptions of policing
- Crime
- Community safety



Direct Stakeholder Engagement

Participants included:

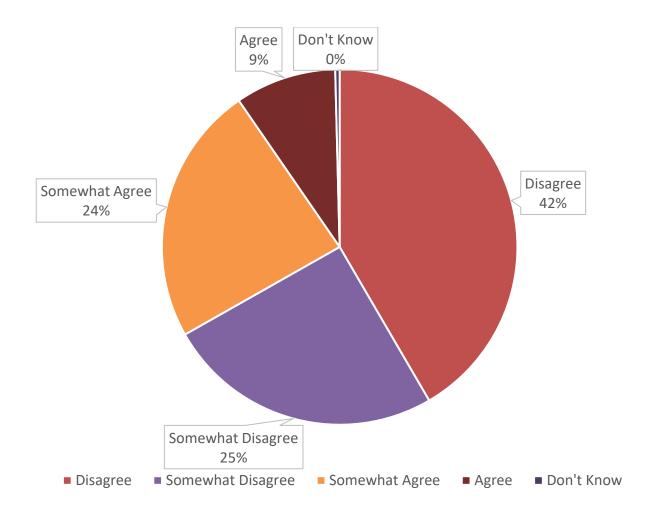
Key agencies, groups, education sector, health care, business community and neighbouring First Nations

Survey Results Told Us....

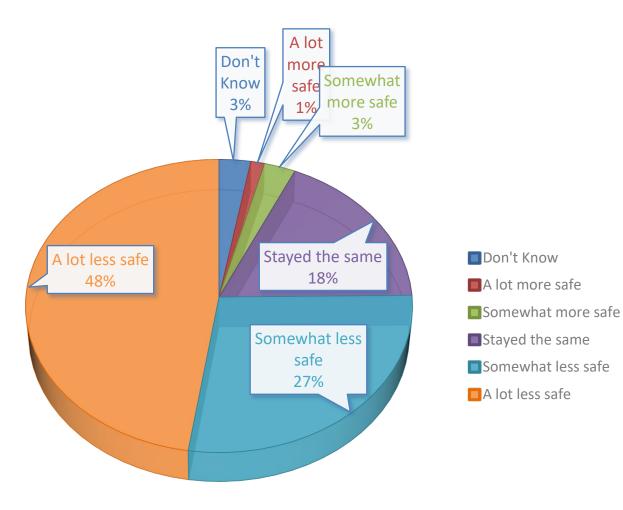


261 people participated in the survey

 93.87% of the respondents live in Kenora full time, and 77% of those have lived here over 20 years Q. Please rate how you feel about the following statement: The City of Kenora is a place where residents feel safe and secure.



Q. How has your sense of Kenora's safety changed today as compared to 3 years ago?



What police services do well

Over 60% of respondents feel police services are effective at:

- Enforcing the law
- Responding to emergency calls quickly
- Ensuring public safety and security at public events
- Police can be relied on to be there when you need them

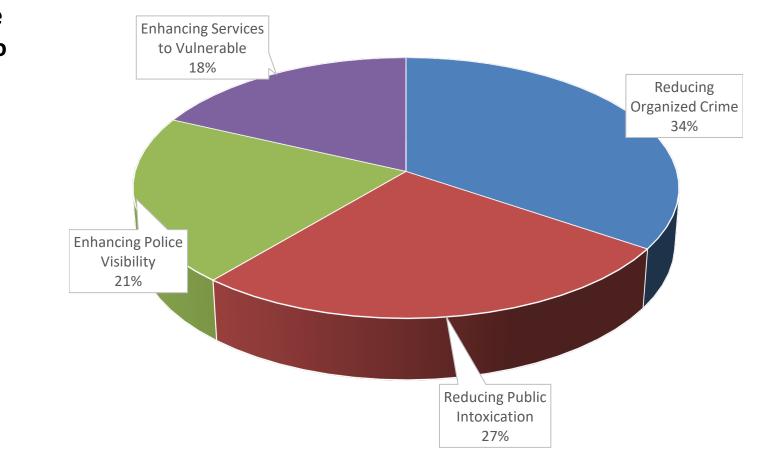




Highest Concerns

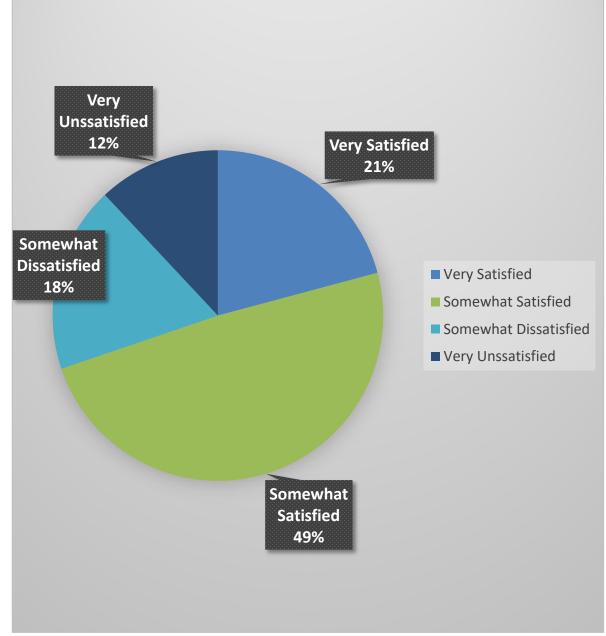
- Respondents told us they were most concerned about:
 - 76.92% the presence of drugs and drug dealers
 - 79.52% regarding drug use
 - 60.48% regarding vandalism and mischief

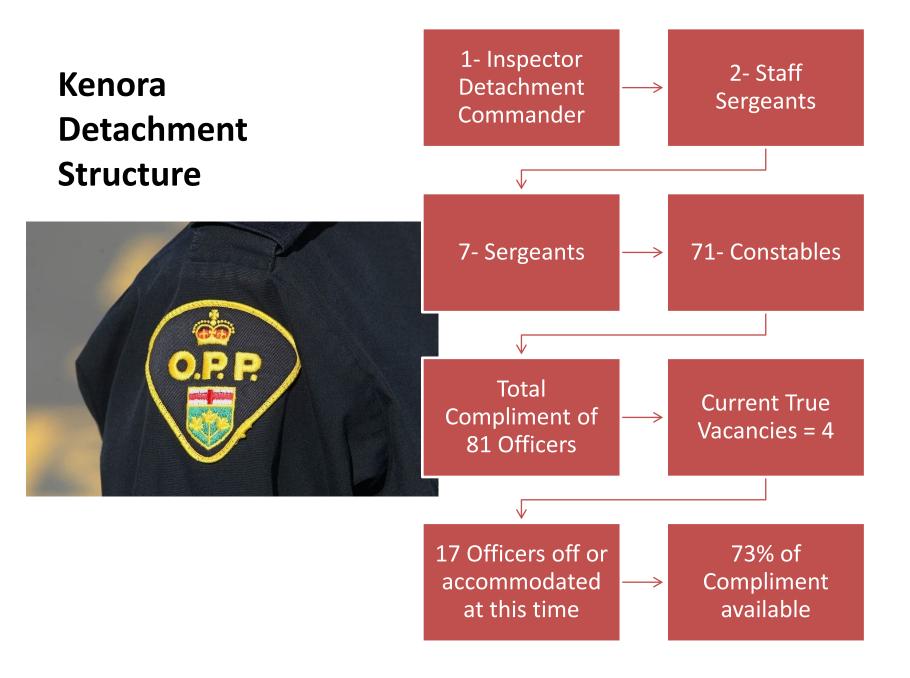
- Reducing Organized Crime
- Enhancing Police Visibility
- Reducing Public Intoxication
- Enhancing Services to Vulnerable



Here's what you told us were important to you!

Q. Overall, how satisfied are you with the quality of police service provided in Kenora?







Command Structure Breakdown

Inspector Detachment Commander responsible for all policing services of the Kenora Detachment Area.

- Staff Sergeant responsible for operations and planning
- Staff Sergeant responsible for Human Resources, Finance and Logistics
- Sergeant responsible for operations support
- Sergeant responsible for Human resource and logistical support

The Kenora Detachment Area covers the City of Kenora, Township of Sioux Narrows/Nestor Falls and all areas between the Manitoba Border to almost Vermillion Bay.

Detachment Front Line Breakdown



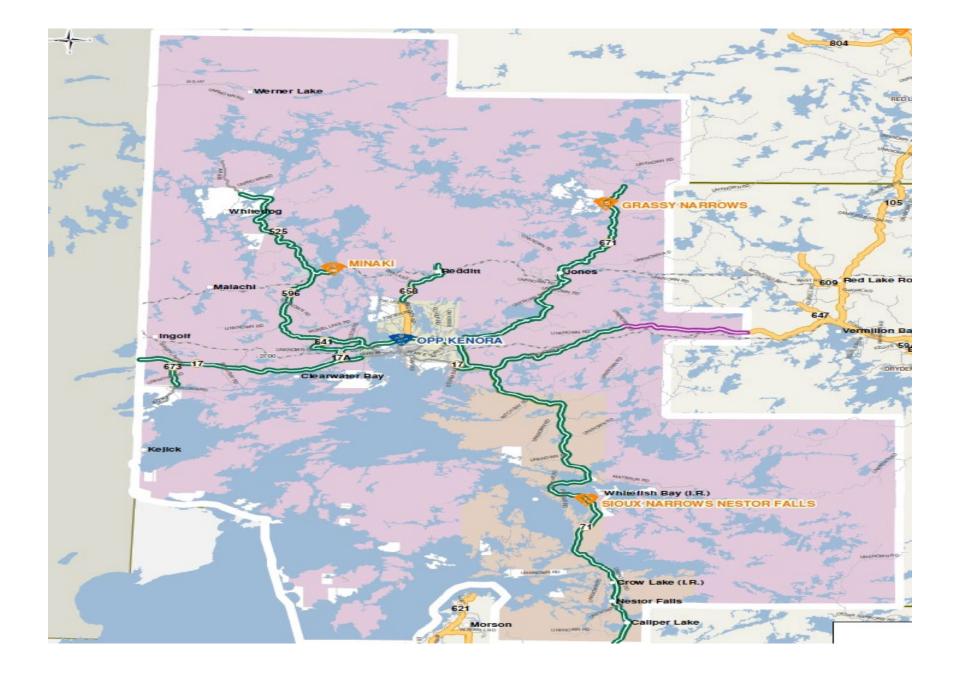
- 4- Shift Platoon Sergeants responsible for day-to-day operations and supervision of shifts
- 1- Court Services Sergeant responsible for the Kenora Court House
- 48-Front Line Constables (Provincial Constables)
- 7 Crime Unit Members (Detective Constables)
- 1- Abuse Issues Officer
- 4 Community Street Crime Officers (Drugs and Property Crime
- 3- Mobile Crisis Unit Members (2 lifespan and 1 youth)
- 2 Community Services Officers
- 4-Court Officers (3 Regular 1 Casual Part Time)
- 7- Special Constables (Going to 10)
- 1 Vault Property Officer
- 3 full time caretakers
- 1 part time caretaker

Detachment Front Line Breakdown

 1- Detective Sergeant (Area Crime Sergeant) assigned to supervise benchmark crime assigned as a Regional Resource

 7 – Northern Deployment Rotational Assignment officers that work 2 weeks in Pikangikum, North Caribou Lake, Big Trout Lake or Wapikeka. They then work 5 weeks in Kenora. Not part of the Detachment Strength and over fill members for the five weeks.





Kenora Detachment Support

- Emergency Response Team members (5) part of Detachment Strength
- Scenes of Crime Officers (4) (Detachment Strength)
- Drug Recognition Officers (3) (Detachment Strength)
- 1 K9 Unit with a General Service Dog and a Search and Rescue Dog (Regional Strength)
- Forensic Identification Services (4)(Provincial Strength)
- Organized Crime Enforcement Branch (Drug Unit Provincial Strength)
- 2 Officers assigned to Human Trafficking Investigations (Provincial Strength)
- 1 TIME Team Member assigned to traffic and fatal MVC investigations Support (Provincial Strength)
- Regional support Team Members (Regional Strength)
- Major Crime Investigative Team (Regional Strength)
- Auxiliary Unit host Detachment



City of Kenora

Violent and Property Occurrence Counts and Clearance Rates

Source: BI Cube

Date extracted: June 5, 2023

VIOLENT CRIME OCCURRENCES - City of Kenora						
	2018	2019	2020	2021	2022	5 YR Avg
Total Violent	595	587	<mark>618</mark>	607	623	606
Assault	378	371	364	342	360	363
Sexual Assault	64	47	75	84	76	69.2
Criminal Harrassment	33	24	39	36	32	32.8
Domestic Disturbance	516	567	623	662	668	607.2

*All violations are first level expect for Domestic Disturbance which includes all levels

By the Numbers....

VIOLENT CRIME CLEARANCE RATES - City of Kenora							
	2018	2019	2020	2021	2022	2018-2022	All OPP 2018-2022
Total Violent	76.2%	77.5%	71.4%	74.6%	70.5%	74.0%	72%
Assault	80.2%	82.5%	76.7%	79.8%	74.8%	78.8%	81%
Sexual Assault	60.0%	59.0%	62.3%	75.0%	63.5%	64.5%	67%
Criminal Harrassment	42.3%	62.5%	50.0%	59.3%	63.6%	54.6%	53%

By the Numbers Clearance Rates.....

PROPERTY CRIME OCCURENCES - City of Kenora						
	2018	2019	2020	2021	2022	5 YR Avg
Total Property	1112	1105	1050	1195	1348	1162
Break & Enter	115	157	166	128	119	137
Theft Over	49	45	44	54	54	49.2
Theft Under	569	507	438	571	686	554.2
Mischief	222	243	259	321	349	278.8

By the Numbers..... Property Crime

PROPERTY CRIME CLEARANCE RATES - City of Kenora							
	2018	2019	2020	2021	2022	2018-2022	All OPP 2018-2022
Total Property	32.3%	35.0%	27.7%	32.2%	31.0%	31.7%	19%
Break & Enter	29.3%	32.3%	27.0%	41.2%	36.8%	33.0%	22%
Theft Over	36.6%	43.9%	28.6%	46.8%	29.5%	37.2%	20%
Theft Under	29.3%	32.1%	25.5%	30.8%	32.5%	30.4%	18%
Mischief	29.7%	34.3%	28.2%	28.5%	29.1%	29.8%	20%

By the Clearance Rates Property Crime



Priorities of the Board

The Kenora Police Service Board is excited to release our five-year Strategic plan that focuses on advancing policing by prioritizing the following:


- 1. Protection and crime prevention
- 2. Engagement and community
- 3. Development of community partnerships

Focus Area 1: Protection & Crime Prevention

Enhance Community Safety



2024	Improve road safety through education and enforcement
	education and emorcement
2024	Enhance emergency
	preparedness planning
2023	Implement crime prevention
ongoing	and crime reduction
	techniques



Ongoing	Allocate additional resources to high-risk areas based on data
2023 ongoing	Enhance sense of safety in Harbourtown and Harbourfront
2023 ongoing	Increase physical presence of officers in plain clothes and uniforms through foot patrols and bike patrols

Focus Area 1: Protection & Crime Prevention


Increase Police Presence



2023 Education	Improve crime reporting
Crime Stoppers	options for community
Ongoing	Increase the use of analytics to
	determine areas of concern and
	deploy resources

Focus Area 1: Protection & Crime Prevention

Modernize Police Service



2023	Develop creative content to promote safety and crime prevention (e.g. Tips Videos)
Feb/June 2023 virtual included	Regularly engage with the community on safety/policing needs and issues
2023 Board communicati on callout to partners	Develop communications materials that highlight who residents should call to report specific types of incidents (e.g. mental health crisis, loitering, homelessness)

Focus Area 2: Engagement & Communication

Promote Safety and Crime Prevention





	Expand social media use as a platform for communication
2023	Show positive developments and success stories
2023 educate	Develop a communications strategy to improve
public on where	transparency regarding police discipline
to find this info	proceedings and police retention
2023 strat plan	Develop a communications strategy that highlights
	the role of the KPSB
2023	Produce "Discover Policing" content for website
communicate	and social media
linktree info	

Focus Area 2: Engagement & Communication

Improve Awareness of Policing

.....



2023	Continue to grow relationships with Indigenous
ongoing	communities, organizations, and people
2023	Participate in community events with Indigenous
ongoing	people
2023	Increase cultural competency and Indigenous
ongoing	history and education training
Existing	Complete equity, diversity, inclusion, and
	decolonization (EDID) training with police officers
Legislati	Include Indigenous representation on the KPSB
on	
update	

Focus Area 3: Community Partnerships

Indigenous Communities




STREET, STREET,

2024	Collaborate with the City of Kenora and
	Township of Sioux Narrows – Nestor
	Falls on safety programs (e.g.
	downtown ambassadors)
2023	Build partnerships with other regional
ongoing	communities
OAPSB	

Focus Area 3: Community Partnerships

Municipal Partners

.....



2023 ongoing & education	Expand partnerships with community organizations and groups to develop coordinated solutions
2023 ongoing	Showcase existing partnerships and positive impacts
2023 ongoing	Develop partnerships with local schools to deliver preventative programs for youth

Focus Area 3: Community Partnerships

Community Organizations & Schools

 	2023 ongoing	Work with public health professionals to address mental health and addictions challenges
	2023 ongoing + data (MAKWA)	Support the growth of "Detox First" program and similar response programs
Rect and	2023 ongoing	Explore the development of a safe injection site with community partnerships
a a a a a a a a a a a a a a a a a a a	2023 ongoing	Review opportunities to share information to improve community safety and wellbeing outcomes

Public Health

Focus Area 3: Community Partnerships

Priorities & Solutions

The Board has outlined and established their priorities for 2023 and onward

- Working with community partners is vital!
- The new Community Safety & Well Being Coordinator will play a vital role to bringing these community partners together

Policing Costs for the City of Kenora



Policing Costs for the City of Kenora

Municipality	Kenora C	•
Agreement	Section 10	
Detachment	Kenora	

Year	Cost Status	Property Count	Total Cost		Year over Year Cost Variance	Cost Per Property		OPP Average Cost per
			Before Cap	Capped	Before Cap	Before Cap	Capped	Property
2015	Reconciled	7,884	\$5,480,269	\$6,443,436		\$695	\$817	\$354
2016	Reconciled	7,995	\$5,464,507	\$6,047,978	-0.3%	\$683	\$756	\$350
2017	Reconciled	7,975	\$5,631,454	\$5,631,454	3.1%	\$706	\$706	\$350
2018	Reconciled	7,946	\$5,813,375	\$5,813,375	3.2%	\$732	\$732	\$358
2019	Reconciled	7,975	\$6,410,654	\$6,242,034	10.3%	\$804	\$783	\$362
2020	Reconciled*	8,000	\$6,057,571		-5.5%	\$757		\$356
2021	Reconciled*	8,011	\$6,442,159		6.3%	\$804		\$358
2022	Estimate*	8,002	\$6,663,375		3.4%	\$833		\$355
2023	Estimate*	8,034	\$6,363,125		-4.5%	\$792		\$347

* 2019 was the final year of the 5 year phase-in period, no caps have been applied after 2019.

Mental Health calls for service

- 2018 199
- 2019 275
- 2020 315
- 2021 546
- 2022 655
- 2023 year to date 180

** only includes calls for service with a mental health uniform crime reporting code where contact was made with an individual

• The OPP currently has 2 lifespan Mobile Crisis Units that partner with a mental health professional from CMHA Kenora and 1 Mobile Crisis Team that focuses on youth aged 12-24 in partnership with the Kenora Chiefs Advisory.

• Options for police when dealing with mental health calls for service include the Lake of the Woods District Hospital, referral to outside agencies and the Safe Bed Program operated by CMHA Kenora.



Contact Information:

Inspector Jeffrey Duggan 20 B Anderson Road Kenora Ontario P9N 3X7

Office Phone : (807) 548-5534 Cell Phone : (807) 466-1255

Email Jeffrey.Duggan@opp.ca

